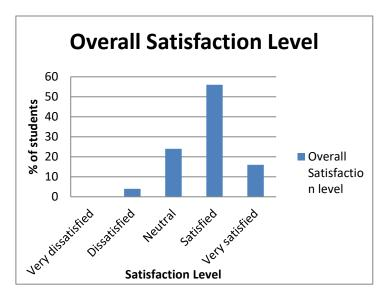
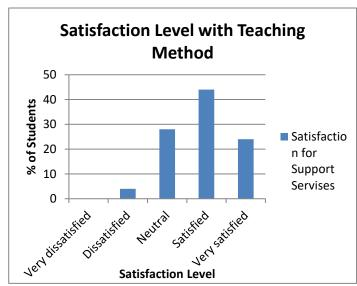
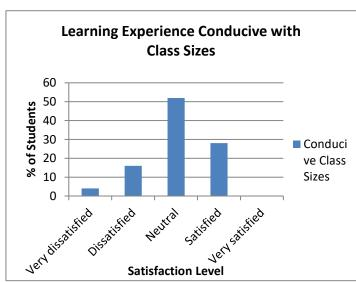
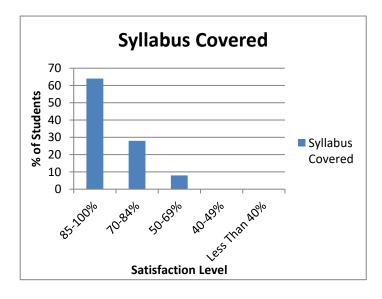
DWIJENDRALAL COLLEGEKrishnagar, Nadia

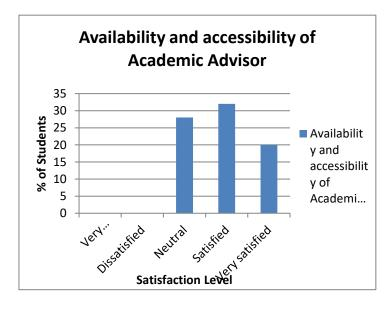
Student Satisfaction Survey Analysis, Session: 2016-2017

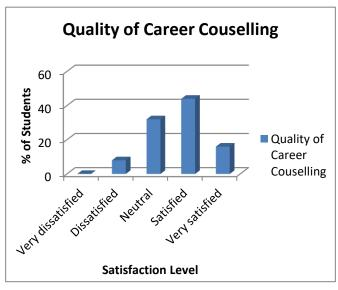


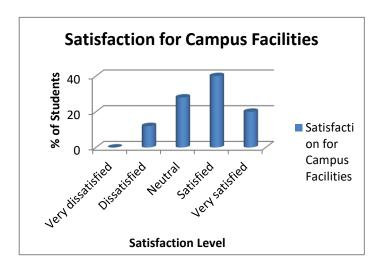


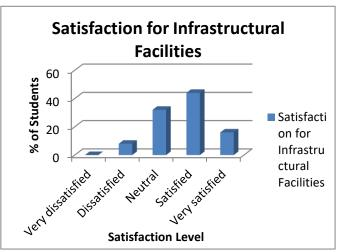


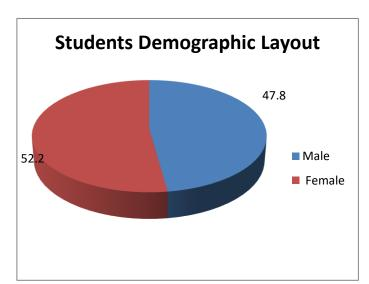


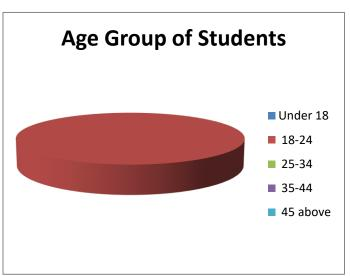












				Availability And	Career		
	Over All	Academic	Conducive	Accessibility Of	Counsell	Campus	Infrastructural
Category	Satisfaction	Experience	Class Sizes	Academic Advisor	ing	Facilities	Support
Very Dissatisfied	0	0	4	0	0	0	0
Dissatisfied	4	4	16	0	8	12	8
Neutral	24	28	52	28	32	28	32
satisfied	56	44	28	32	44	40	44
Very Satisfied	16	24	0	20	16	20	16

Percentages of Syllabus Covered	Response in %	
85-100%	64	
70-84%	28	
50-69%	8	
40-49%	0	
Less Than 40%	0	

Age Group	Response in %	
Below 18	0	
18-24	100	
25-34	0	
35-44	0	
45 and above	0	

Students Demographic Layout in %				
Male	47.8			
Female	52.2			